WELCOME TO APG ABERDEEN PROVING GROUND

Information

DSN: 298

Badging Office

Bldg. 3410......410-278-5217

Security Requirements

Visitors should contact their DEVCOM ARL point of contact at least 48 hours prior to arrival.

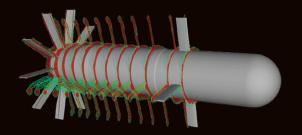
SMO Code


Aberdeen Proving Ground Site.....W26218

Mass Transit

Government, privately owned or rental vehicles are the best way to access APG. There is no direct access from the MARC train stations at Aberdeen and Edgewood onto the installation.

Hotel Accommodations
Candlewood Suites (Aberdeen-Bel Air) 410-914-306
Comfort Inn & Suites (Aberdeen)410-273-630
Country Inn & Suites
by Radisson (Belcamp) 410-297-944
Courtyard by Marriott at Ripken Stadium 410-272-044
Days Inn (Aberdeen)410-272-850
Econo Lodge (Aberdeen)410-272-550
Extended Stay America (Belcamp)410-273-019
Hilton Garden Inn (Aberdeen)410-272-177
Holiday Inn (Belcamp)410-272-292
Holiday Inn Chesapeake
House (Aberdeen)410-272-810
Home2 Suites by Hilton (Aberdeen)410-272-020
IHG Army Hotels Swan Creek Inn (APG) 410-278-514
La Quinta Inn (Aberdeen)410-272-600
Red Roof Inn (Aberdeen)410-273-780
Residence Inn by Marriott
at Ripken Stadium410-272-044
SpringHill Suites by Marriott (Bel Air) 410-297-497







U.S. ARMY COMBAT CAPABILITIES DEVELOPMENT COMMAND ARMY RESEARCH LABORATORY

www.arl.army.mil

- f facebook.com/ArmyResearchLaboratory
- twitter.com/armyresearchlab
- flickr.com/photos/armyresearchlab
- youtube.com/user/ARLTVNews

Cleared for Public Release April 2023 Photographs are representations only



APG

ABERDEEN PROVING GROUND

VISITORS GUIDE



LOCATION OF APG

ABERDEEN PROVING GROUND

is the Army's oldest active proving ground. It was established on October 20, 1917, six months after the United States entered World War I. APG remains one of the Army's most active and diversified installations. Situated at the head of the Chesapeake Bay and bordered by the Gunpowder River, APG is surrounded by some of the best natural resources that Maryland has to offer. Located along the I-95 corridor, APG is approximately 74 miles driving distance to Philadelphia, 71 miles to Washington, DC and 32 miles to Baltimore.

DIRECTIONS TO APG MAIN POST

From Baltimore:

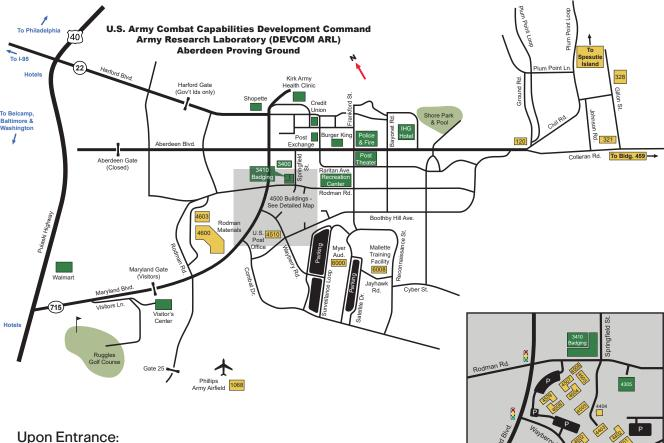
- I-95 North to Exit 80 (Riverside/Churchville).
- MD 543 South to U.S. 40 East.
- MD 715 to the APG Visitor Center.

From Delaware:

- I-95 South to Exit 85.
- Left onto MD 22, then right (follow U.S. 40 signage) onto U.S. 40 West, 2 miles to MD 715 to the APG Visitor Center.

From BWI Airport:

- I–195 West.
- Exit 2A, MD 295 North (Baltimore-Washington Parkway) towards I-695/Baltimore.
- Take the I-895 Harbor Tunnel exit.
- I-895 Harbor Tunnel merges with I-95 North.
- I-95 North to Exit 80 (Riverside/Churchville).
- MD 543 South to U.S. 40 East.
- MD 715 to the APG Visitor Center.



- Visitors WITH a Government ID (CAC or other Government ID) can enter APG using either the MD 22
- Visitors WITHOUT a Government ID MUST enter APG using the MD 715 Maryland Gate. These visitors will need to sign in each day at the VISITOR CENTER, located off of Maryland Blvd. All visitors in the vehicle must show one form of government issued identification (e.g., driver's license, passport). Vehicle registration and proof of insurance is also required. They must then backtrack to Maryland Blvd. to continue towards the gate.
- Visitors WITHOUT a Government ID in the same vehicle as a visitor WITH a Government ID can enter at either gate.
- Observe the speed limit.

Citizenship:

Only U.S. citizens are permitted area access without Foreign Disclosure approval (minimum of two weeks notice required for processing). Dual citizens are considered foreign nationals.

Portable Electronic Device Use is Prohibited:

- Laptops
- Smart Phones/Cell Phones
- Smart Watches
- Cameras/Video Recorders
- Audio Recording Devices
- Two-way Radios
- iPods
- Thumb Drives
- Bluetooth Devices
- Peripheral Devices
- All Wireless Devices







